

Digimar 817 CLM Quick Height

► I The new Height Measuring Instrument **Digimar** 817 CLM with the innovative Quick Mode. Highly accurate rapid measurements, a wide range of measuring and evaluation possiblities and excellent operator comfort.

The best solution for all measuring tasks



Fast measurement by Hand Easy to operate due to the "Quick Mode", an innovative solution from Mahr (patent pending)







Ill. 2. The motor starts, the measurement procedure will automatically be performed.

Comfort to operate all measurement functions with the function keys due to the clearly defined symbols.



Highest accuracy and reliability

- Extremely accurate incremental measuring system with double reader head system, insensitive to the contamination of dirt
- Robust guide column, made from stainless steel
- Measuring head in precision ball bearings guide
- Temperature compensation with an integrated temperature sensor







Ergonomic operating and display unit



- Large, back-lit display
- Self-explanatory guided operation with icons



• The display unit can be positioned freely with the swivel arm

Universal measurement possibilities

- Wide range of measurement functions in 1D or 2D (optional)
- Dynamic measurement functions with the analog display
- Automatic perpendicularity and straightness measurements (in conjunction with accessories)
- Automated measuring procedures (measurement programs)
- Auto function for chain measurements and distance measurements













Extensive evaluation possibilities

- Transmit data to a PC via RS232 or USB (with an adapter) for example into MS Excel via the MarCom-Software
- Print measured values, statistics, etc. via a USB printer
- Save measued values in the integrated USB memory (will be recognized by a PC as an interchangeable disc drive)
- Broad range of statistical evaluations are available (optional)



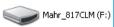


















Features

Measuring system

- Excellent accuracy and reliabilty due to the optical incremental measurement system with the double reader head
- Dynamic probing system enabling high repeatability
- Air bearings system for light and smooth movement
- Precise measuring head on stainless steel guideways
- Motorized measuring carriage simplifies measurement runs
- Probe constant remains after the instrument is switched off
- Integrated rechargeable battery with a long operating time span for mains independent measurement
- Temperature compensation with an integrated temperature sensor

Operating and display unit

- Large and clearly defined function keys
- Easy to read background lit graphic LCD-Display
- Operator guidance with self-explanatory icons / pictograms
- Operator prompts and menus are available in several different languages
- Possible to set additional zero points on a work piece
- RS232 and / or USB data output for further data processing
- Save measured data on the integrated USB memory
- USB interface to connect a compatible USB printer
- Additional measuring instruments with OptoRS232-interface can be connected
- Secure the future due to software update potential
- Automatic Stand-by mode / background lit display can be switched off after defined length of time to save power
- Selectable Auto-off function, without loss of measured values
- Supplied with:
 Height Measuring Instrument incl. operating and display unit, carrier 817h1, probe K6/51, setting block 817eb, operating instructions, mains power adapter, USB cable


Technical Data

Measuring range	mm / <i>inch</i>	350 / 14"	600 / 24"	1000 / 40"	
Range of application	mm / <i>inch</i>	520 / 20.47"	770 / 30.31"	1170 / 46.06"	
Resolution	mm <i>inch</i>	0.01 / 0.005 / 0.001 / 0.0005 / 0.0001 0.001" / 0.0005" / 0.0001" / 0.00005" / 0.0000			
Measuring error*	μm	0.001 7 0.	(1.8+L/600). L in mm	0003 7 0.00001	
Repeatability	μm		0.5 (plane) 1 (bore)		
Perpendicularity error (elect. adjusted)	μm	frontal ≤5	frontal ≤6	frontal ≤10	
Operating time of rechargeable battery	h		up to 16		
Measuring force	N 1.0 \pm 0.2				
Permissible relative air humidity	%		65 (non condensed)		
Working temperature	°C / °F		20 ±1 / 68 ±33.8		
Operating temperature	°C / °F		10 40 / 50 104		
3-point air cushion, height	μm		ca. 9		
Measuring system		increme	ental scale with optical	reading	
Total height	mm /	741 / 29.17"	985 / 38.78"	1392 / 54.80"	
Base area (L x W)	mm /	24	40 x 250 / 9.45" x 9.8 4	1 "	
Weight	kg / lbs	25 / 55.15	30 / 66.14	35 / 77.16	
Order no. 1D	-	4429000	4429001	4429002	
Order no. 2D / Stat		4429010	4429011	4429012	
* Surface base plate according to DIN 876/0 with standard accessories					









1D Operating and display unit

Operating and display unit	1D	2D / Stat
Measurement		
One dimensional (1D)	↑ ¹D	•
Two dimensional (2D)		•
Measuring programs (automatic run)	PROG 40	40
Perpendicularity / straightness measurement	•	•
Flatness / parallel deviation (Max, Min)	•	•
Roundness / run-out deviation (Max-Min)	•	•
Evaluation		
- Statistics	STAT	•
- Transmit measured values to a PC via RS232	RS232C	•
- Print measured values and diagrams on a USB printer	•	•
- Print out statistical evaluation		•
- Save measured values on the integrated USB memory	•	•

Mahr

Height Measuring Instrument Digimar 817 CLM

Measuring with the function keys

Comfortable 1D standard measuring functions with a semi automatic run



· Contacting a surface from above



· Contacting a surface from below



• Measuring a groove (center and width)



• Measuring a ledge (center and width)



• Measuring a bore (center and diameter)



• Contacting a bore from below



• Contacting a bore from above



• Measuring a shaft (center and diameter)



• Contacting a shaft from above




• Contacting a shaft from below

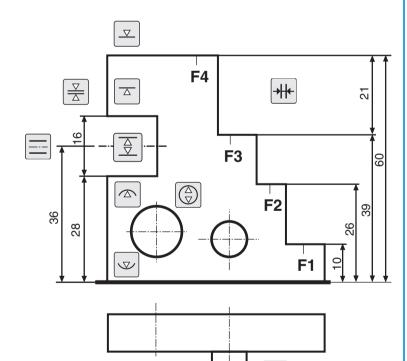


• **Determining the center of a bore** (with a taper probe)



MAX-MIN Function





Calculation functions



Calculate the distance between 2 measured values



Calculate the symmetry between 2 measured values



 Chain measurements and distance measurements F1 to F4



Automatically set the zero point





Measuring with Quick Mode

Ideal for fast and simple measurement



1. Move the measuring carriage by hand in the direction of the object to be measured.



2. The motor starts, the measurement procedure will automatically be performed.

Measurement using the keypad (speed keys) on the base



Ideal in conjunction with the air bearings for large work pieces.

By using the keys that are integrated into the base; the operator can comfortably move the measuring carriage into the desired position and start a measurement. This eases measurement particularly when measuring large workpieces as these do not have to be moved into position. The operator can keep both hands on the measuring instrument (one hand on the key for the air bearing and other on the high-speed keys) and measure the workpiece in one run.





Perpendicularity and Straightness Measurements

Only one measurement required to determine perpendicularity and straightness deviation.



Comprehensive evaluation possibilities

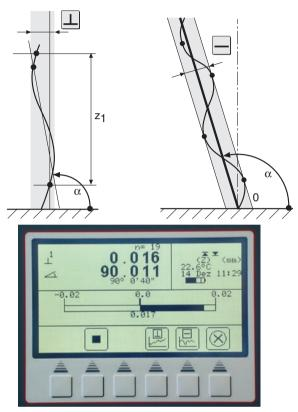
· Display on the screen



• Save the data in the USB memory

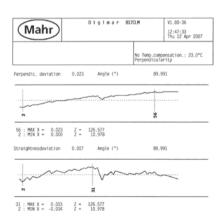






- Display shows the deviation of an angle (in degrees) and the deviation in mm (metric)
- The bar graph display shows the actual value, thus improving visualization
- Print data via a USB printer

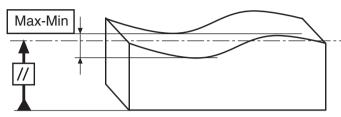




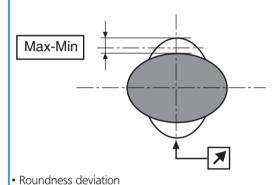


Dynamic measuring functions

Only one measurement required to determine Maximum, Minimum and Maximum-Minimum.



Parallel deviation





- MAX, MIN and MAX-MIN are displayed simultaneously
- The bar graph display shows the actual value, thus improving visualization

Measuring program for repetitive measurements / serial components

Use the Teach-in mode to quickly devise a measuring program. Simply measure a work piece once; save this measurement and the measuring program is already created. The motorized carriage will travel automatically to the measuring position, the measuring function will start automatically. This greatly reduces the inspection time for a mini series consisting of only a few test pieces.

- Measuring programs in 1D and 2D
- Create measuring programs with the Teach-In-mode
- Simple programming and storage of up to 40 measuring programs, further measuring programs can be stored on a PC
- Tolerance monitoring during a measuring program
- Create production and inspection schedules
- Connection of additional hand measuring instruments with an Opto-RS232-interface is also available





Measure in the 2D mode*

The most important 2D measurement functions can be conducted by pressing just one key.



· Determine an index circle



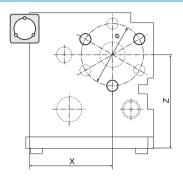
• Determine the distance and angle 2 elements

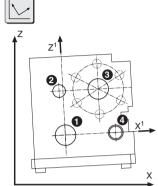


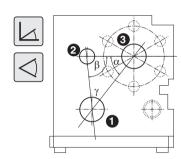
Determine the distance and angle 3 elements



Coordinate transformation





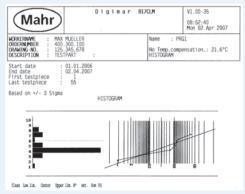


STAT

Statistical Evaluation*

The operating unit has extensive and selective possibilities for statistical evaluation.

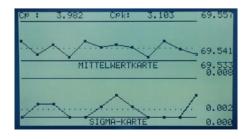
- Statistical evaluation of individual features
- Histograms
- Process control charts
- Pareto diagrams
- Creation of production and inspection schedules
- Evaluation based on stored measurement data
- Histograms, process control charts and Pareto diagrams can be directly printed on a USB printer



* Only available with insturments that have a 2D / Stat. operating / display unit





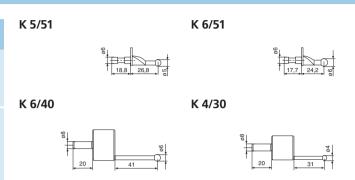




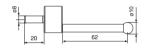
Accessories

Spherical p				
Catalog no.	Ball dia. D mm	Shaft length mm	Mount dia. mm	Order no.
K5/51 K6/51 K4/30 K6/40 K10/60 K10/100	5 6 4 6 10	26.8 24.2 31 41 62 103	6 6 8 8 8	4429158 4429254* 7023813 7023816 7023810 7023615

^{*} supplied with standard accessories

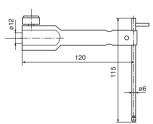


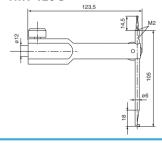
K 10/60 K 10/100



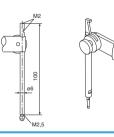


Special pr	obes			S 15/31,2	2,8 _{5∏} .	MKe 30	90 4
Catalog no.	. Description	Mount dia. mm	Order no.		18,8 31,2		18,8 25,2 38,2
S15/31,2 Z10/31,2 Z10/60 MKe 30 TMT 120 TMT 120 S KM 2	Disc probe Cylindrical probe Cylindrical probe Taper probe Depth probe incl. carrier 2 depth probes incl. carrier Probe M2 incl. styli 800 ts dia. 2 mm	6 6 8 6	4429226 4429227 7023819 4429228 4429421 4429256	Z 10/31,2 KM 2	18.8 31.2 0	Z 10/60	60
TN	/IT 120		TMT 120 S	123,5	 		






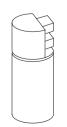
817 eb

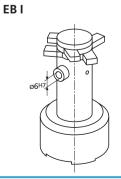


|--|

Setting blocks				
Catalog no.	Description	Order no.		
817 eb EB I	Setting block Setting block for taper probe, with calibration certificate	4429168* 7023827		
	with Calibration Certificate	/02382/		





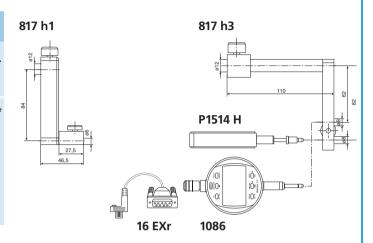




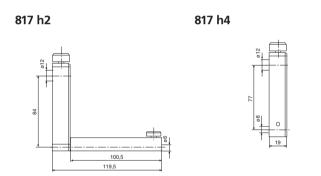
Accessories

Carrier for probes and transducers						
Catalog no.	. Description	Shaft length mm	Mount dia. mm	Order no.		
817 h1 817 h2	Carrier for probes Carrier for probes	27.5 100	6 6	4429154* 4429219		
817 h3	Carrier for Digital indicator / Increme probes	ental	8	4429206		
817 h4	Carrier for probes		8	4429220		

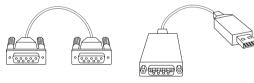
^{*} supplied with standard accessories



Transduce		
Catalog no.		Order no.
P1514 H	Incremental probe, 12 mm incl. cable	4426810
1086	Digital indicator, 12.5 mm Resolution 0.001 / .00005"	4337020
16 EXr	Data cable for digital indicator 1086	4102410



Data connection cable	
	Order no.
Data cable 817 CLM to MSP 2 / PC Adapter cable RS232-USB for Digimar 817	7024634 4102333
Accessories for Data Processing see Chapter 11	



Printer

HP-Deskjet 5940

- Standard connectivity: USB compatible with USB 2.0 specifications, PictBridge
- Compatible operating systems: Microsoft® Windows® 98 SE, Me, 2000, XP (Home and Professional)
- Standard printer languages HP PCL 3



Order no.

HP 5940 Deskjet, Photo printer

4429015



Probe accessory sets

Probe set	4429019	
817 h2 S15/31,2 Z10/31,2 MKe 30 TMT 120	Carrying case Carrier for probes Disc probe Cylindrical probe Taper probe Spherical probe to measure recesses incl. carrier	4429020 4429219 4429226 4429227 4429228 4429221
KM 2 817 h4 K4/30 K6/40 K10/60 K10/100	Probe M2 incl. for MarTest styli M2 Carrier for probes Spherical probe Spherical probe Spherical probe Spherical probe	4429256 4429220 7023813 7023816 7023810 7023615



817 ts1

Probe set	4429018	
817 h2 S15/31,2 Z10/31,2 MKe 30 TMT 120	Carrying case Carrier for probes Disc probe Cylindrical probe Taper probe Spherical probe to measure recesses incl. carrier Probe M2 for MarTest styli M2	4429020 4429219 4429226 4429227 4429228 4429221

Universal probe	7034000		
Case Probe carrier			3015925 3015917
Measuring crook Probe pin /tip:	Dimension d = 0.5 mm dia. d = 1.2 mm	Shaft length $l = 78 \text{ mm}$ $l = 75 \text{ mm}$ $l = 15.5 \text{ mm}$	3015918 3015919
Taper probe Spherical probe Spherical probe Spherical probe	dia. $d = 0-7.5 \text{ mm}$ TC dia. $dk = 3 \text{ mm}$ TC dia. $dk = 2 \text{ mm}$ TC dia. $dk = 1 \text{ mm}$	l= 24 mm l = 24 mm l = 24 mm	3015920 3022000 3022001 3022002
Extension M3 – M Extension M3 – M		l= 20 mm l = 20 mm	3015921 3015888

