

► | Pocket Surf[®] IV. Portable Surface Roughness Gage

Important Definitions and Surface Parameters

Mahr

Real surface separates a body from the surrounding medium. (DIN EN ISO 4287)

Stylus instrument enables two-dimensional tracing of a surface. The stylus is traversed normal to the surface at constant speed. (DIN EN ISO 3274)

Traced Profile is the enveloping profile of the real surface acquired by means of a stylus instrument.

Parameters usually are defined over the sampling length. An average parameter estimate is calculated by taking the arithmetic mean of the parameter etimates from all the individual sampling lengths. For roughness profile parameters the standard number of sampling lengths is five.

Ra Mean roughness DIN EN ISO 4287, ASME B46.1

Roughness average R_a **is the arithmetic average of the absolute** values of the roughness profile ordinates.

$$R_{a} = \frac{1}{L_{0}}^{L} |Z(x)| dx$$

Z(x) = profile ordinates of the roughness profile. R_a is also called AA and CLA.

Rz, Rmax Roughness depth DIN ISO 4287, ASME B46.1

Single roughness depth R_{zi} is the vertical distance between the highest peak and the deepest valley within a sampling length.

Mean roughness depth R_z is the arithmetic mean value of the single roughness depths R_{zi} of consecutive sampling lengths:

$$Rz = \frac{1}{5} (R_{z1} + R_{z2} + ... + R_{z5})$$

The R_z definition is identical to the definition in DIN4768: 1990. The ten point height R_z as well as the parameter symbol R_y of ISO 4287:1984 has been canceled.

Maximum roughness depth R_{max} is the the largest single roughness depth with the evalution length. (DIN EN ISO 4288; R_{max} is also called R_{z1max}).

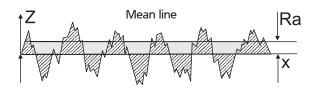
Traversing length I_t is the overall length traveled by the stylus when acquiring the traced profile. It is the sum of the pre-travel, evaluation length I_n and post-travel.

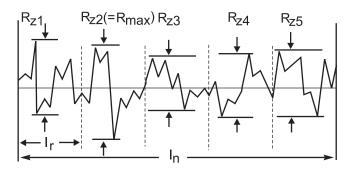
Cutoff λ_c of a profile filter determines which wavelengths belong to roughness and which ones to waviness.

Sampling length I_r is the reference for roughness evaluation. Its length is equal to the cutoff wavelength λ_c .

Evaluation length I_n is that part of the traversing length I_t over which the values of surface parameters are determined. The standard roughness evaluation length comprises five consecutive sampling lengths.

Pre-travel is the first part of the traversing length I_t . **Post-travel** is the last part of the traversing length I_t .





Selection of cutoff according to DIN EN ISO 4287, ASME B46.1

Periodic profile	Non-periodic profile		Cutoff	Sample/ Evalution length	
R _{sm} (mm/in)	R_z (μm/μin)	R a (μm/μin)	R _λ (mm/in)	l _r / l _n (mm/in)	
> 0.13 to 0.4/.005 to.016	> 0.5 to10/20 to 400	> 0.1 to 2/4 to 80	0.8/.030	0.8/4.0 ; .030/.150	



Pocket Surf[®] **IV.** Portable Surface Roughness Gage

Pocket Surf[®] IV the portable surface roughness gage



A pocket-sized economically priced, completely portable instrument which performs traceable surface roughness measurements on a wide variety of surfaces; can be used confidently in production, on the shop floor and in the laboratory

Features

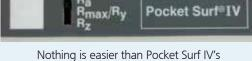
- Solidly built, with a durable cast aluminum housing, to provide years of accurate, reliable surface finish gaging.
- Can be used to measure any one of four, switch selectable, parameters: R_a, R_{max}/R_y, R_z
- Then review any of the parameters after the measurement is complete
- Selectable traverse length 1, 3 or 5 cut-offs of 0.8 mm/0.030"
- Operates in any position horizontal, vertical, and upside down

Four switchable probe positions

 axial (folded) or at 90°, 180°
 or 270°

(Mahr)

- Even difficult-to-reach surfaces such as inside and outside diameters are accessible
- MarConnect data output for easy SPC-processing that is compatible with the most common data processing systems
- Easy-to-read LCD readout presents the measured roughness value, in microinches or micrometers, within half a second after the surface is traversed.
- Out-of-range (high or low) and "battery low" signals are also displayed
- Improved digital calibration process eliminate screwdrivers and potentiometers to simplify and enhance the calibration process
- Improved battery life with easy to replace standard 9V battery





Economical and simple to replace battery

Technical Data

Dimensions Weight Measuring Ranges

Display Resolution Measurement Accura Digital Readout



Built in measurement output

	140 mm x 76 mm x 25 mm/ 5.5" x 3" x 1" 435 g / 14 oz		
'S	Ra 0.03 μm to 6.35 μm / 1 μinch to 250 μinch Ry 0.2 μm to 25.3 μm / 8 μinch to 999 μinch Rmax 0.2 μm to 25.3 μm / 8 μinch to 999 μinch Rz 0.2 μm to 25.3 μm / 8 μinch to 999 μinch		
n	0.01 μm / 1 μ in		
curacy	Meets ASME-B46.1, ISO, DIN standards and MIL specifications		
	LCD with, "Battery low" signal; "H" and "L" (measured values out-of-range)		



Mahr 4

_

Pocket Surf[®] IV

Technical Data

Probing and Traverse Lengths

Parameters	Traverse	Evaluation	Number of Cutoffs/	
	Length (Nominal)	Length	Switch Position*	
R _a /R _y	2.0 mm/ .075"	0.8 mm/ <i>.030"</i>	1	
	3.5 mm/ .135"	2.4 mm/ <i>.090"</i>	3	
R _a /R _z /R _{max}	5.0 mm/ .195"	4.0 mm/ .150"	5	
Traverse Speed	5.08 mm/ .2" per second			
Cutoff	0.8 mm/ .030" ASME 2 RC-filter			
Probe Type	Piezoelectric			
Maximum Stylus Force	15.0 mN / 1500 mgf			
Power	Consumer-type alkaline battery, 9 Volt			
Battery Capacity	Approx. 2500 measurements, depending on frequency of use and output option			
Operating Temperature	10° to 45°C / 50° to 113° F			
Storage Temperature	-20° to 65°C / -4° to 149° F			

* Othercutoff/switch positions may be used

Pocket Surf Sets

Order no.2191800EGH-1019Probe, 90°, 10 μm radius, PMD-90101
Certified Specimen, incl. Test Certificate2191802EGH-1026Probe, 90°, 5 μm radius, PMD-90101,
Certified Specimen, incl. Test Certificate

A Pocket Surf kit is furnished complete in a fitted case, and includes a Pocket Surf unit with a General Purpose Probe** and a 3.2 μ m/125 μ inch (nominal) Reference Specimen**, 9 Volt battery and Riser Plate.



** Part Numbers listed in table above.



Pocket Surf® IV. Portable Surface Roughness Gage

Probes

General Purpose Probes

EGH-1019/EGH-1026

For most surface roughness applications. EGH-1026 With a 90° conical diamond stylus, 5 μ m/ .0002" radius*. EGH-1019 With a 90° conical diamond stylus, 10 μ m/ .0004" radius.

Transverse Chisel Probe

EGH-1020-W1

For gaging sharp edges or small O.D.'s where probe is aligned with (in 180° or closed position) to axis of traverse. 90° sapphire chisel, 10 μ m./ .0004" radius.

Parallel Chisel Probe

EGH-1020-W2

For gaging sharp edges or small O.D.'s where probe is perpendicular (in 90°- or 270° position) to axis of traverse. 90° sapphire chisel, 10 μ m. / .0004" radius. Also used with EAS-2421 Vee fixture for O.D.'s smaller than 6,35 mm, / .25".

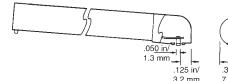
.150 in/ .312 in/ 3.8 mm 7.9 mm

3.8 mm



EGH-1020-W1







EGH-1020-W2

Small Bore Probe

EGH-1021/EGH-1027

For gaging small bores (3,2 mm/ .125" minimum I.D.) up to a depth of 19 mm/ .75". **EGH-1027**

With a 90° conical diamond stylus, 5 μ m/ .0002" radius*.

EGH-1021

With a 90° conical diamond stylus, 10 $\mu m/$.0004" radius.

Groove Bottom Probe

EGH-1028

For measuring the bottom of grooves, recesses and small holes to depths of 6.35 mm/ .25".

Also used for short lands and shoulders.

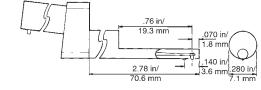
With 90° conical diamond stylus, 10 μ m/ .0004" radius.

NOTE: Small Bore and Groove Bottom Probes can only be used in 180° position with the Pocket Surf unit supported in a height stand or other fixture.

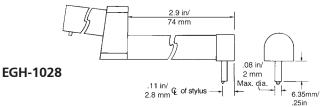
* Yellow dot at connector end signifies 5 µm/.0002" radius.







EGH-1021/EGH-1027





Shown with optional height stand EAS-2496

5 Mahr



Mahr 6

► | Pocket Surf[®] IV. Portable Surface Roughness Gage

Applications and Accessories

Portable vee fixture EAS-2421

For measuring small parts with outside diameters from 3.1 mm/.125" to 25 mm/ 1" for lengths of 25 mm/ 1" minimum - includes PS-145 setting pin.

Order no. EAS-2421

Height Stand EAS-2496

A compact, convenient fixture with a bracket to hold the Pocket Surf gage. Designed for making measurements on a granite surface plate or on any suitable, flat working surface to a maximum height of about 111mm/4.375".

Order no.

EAS-2496

Bore Adapter Kit EAS-2839

For timesaving hand-held measurement of bores without having to fix the workpiece. Accommodates all inside diameters from 25 mm/ 1" to 150 mm/ 6"; depths from 25 mm/ 1" to 60 mm/ 2.4".

Order no.

EAS-2839

Vee-Adapter Kit EAS-2739

Attaches to bottom of Pocket Surf unit, permitting convenient, hand-held measurements of hard-to-reach cylindrical surfaces, such as crankshaft journals without having to fix the workpiece. Suitable for parts with diameters from 5.0 mm/ .19" to 125 mm/ 5".

Order no.

EAS-2739

Universal Stand EAS-2426

A heavy-duty stand equipped with an adjustable bracket to hold the Pocket Surf for measuring of workpieces, up to 213 mm / 8.375 in tall.

Order no.

EAS-2426



(Mahr)

Pocket Surf[®] **IV.** Portable Surface Roughness Gage

Applications and Accessories

Bottom Plate EAS-2584

For measuring cylindrical workpieces too short (less than 89 mm/3.5" long) for the "closed" probe position; for workpieces with short O.D.'s from 6.35 mm/ .25" (minimum 38 mm/ 1.5" long).

Order no. EAS-2584

EAS-3048 Mounting Bracket for use with height gages

For mounting the Pocket Surf to most standard height gages. The bracket includes a rectangular bar that is 11.5 mm x 6.35 mm (0.45" x 0.25") to fit the holder of the height gage. A swivel feature is included to permit the Pocket Surf to be set anywhere within a 360° rotation.

Order no. EAS-3048

Height Stand with Swivel

A compact, convenient fixture with an adjustable bracket to hold the Pocket Surf, anywhere within a 360° rotation, for making measurements on a surface plate or on any suitable, flat working surface.

Order no. 2236687

MarConnect - USB ready

The Pocket Surf IV[®] employs the MarConnect interface from Mahr. Marconnect simplifies data transmission to a PC and enables guick and universal assembly of a multiple measuring station.

			Order no.
4346023	Data Connection Cable USB (2 m) incl. MarCom Standard	16 EXu	4346023
4346020	Data Connection Cable Opto RS232C (2 m), with SUB-D jack 9-pin	16 EXr	4346020
	Software MarCom Professional 4.0 Allows for up to 68 wired devices		4102552
	Software MarCom Standard 3.1 Allows for 1 wired device		4102551
	Accessories for Data Processing, see Dimensional Metrology Catalog Chapter 11		



